SFR Series Single Filter Housings with Ring Nut Closure





Applications

- Water
- Food and Beverage
- Electronics
- Coolants
- Oil/Gas
- Paints/Inks/Coatings
- Paper and Pulp
- Chemicals



Residential/Commercial/Industrial Filtration Applications

Standard Features

- Manufactured in the USA
- Designed for commercial or industrial filter applications
- Heavy-duty 316L stainless steel construction for maximum durability and corrosion resistance
- Ring nut closure allow for quick cartridge change-outs
- Materials of construction include 316L stainless steel
- Available with 1/2", 3/4", and 1" inline connections
- Both ends of cartridge have knife-edge seals to help eliminate potential bypass
- Includes mounting bracket kit and wrench
- Uses double open end (DOE) cartridges (internal 0-ring 213 cartridge optional)

Product Specifications

Maximum Operating Pressure

300 psig (20.7 bar) @ 200°F (93°C)

Connections

Inlet/Outlet: 1/2", 3/4", or 1" FNPT

Optional: 1" RF flange, BSP or 1" sanitary ferrules

Drain Ports: 1/4" FNPT

Materials of Construction

Head/Shell/Connections: 316L stainless steel

Drain: 316L stainless steel plug

Gaekete

Standard: Buna N (FDA grade)
Optional: EPR, silicone, Viton

Finish

Poly-coat on exterior surfaces

Ontions

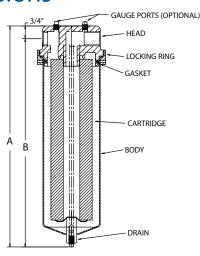
1/4" gauge ports In/Out Variable seal (spring loaded) Vent screw outlet

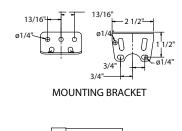
Internal 213 O-ring

| MODEL | QUANTITY (LENGTH) OF CARTRIDGES | MAXIMUM FLOW RATE* GPM (LPM) | MAXIMUM DIAMETER CARTRIDGE | DRAIN SIZE | DIMENSIONS | |
|-------|---------------------------------------|------------------------------------|----------------------------------|---------------|--------------------|-------------------|
| | | | | | Α | В |
| SFR1 | 1 (9-3/4 - 10") | 7 (26.5) | 2-3/4" | 1/4" | 13-9/16" (34.4 cm) | 12-3/4" (32.4 cm) |
| SFR2 | 1 (19-1/2 - 20") | 14 (53) | 2-3/4" | 1/4" | 23-9/16" (59.8 cm) | 22-3/4" (57.8 cm) |
| SFR3 | 1 (30") | 21 (79.5) | 2-3/4" | 1/4" | 33-9/16" (85.2 cm) | 32-3/4" (83.2 cm) |

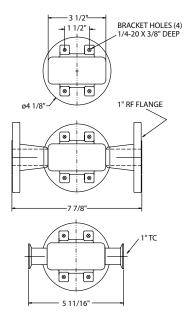
Based upon 7 gpm (26.5 lpm) per 10" length with a 25 micron wound cartridge at 2 PSID clean and viscosity of 1 cps. Flow rates are approximate. Actual flow rates are based upon fluid, viscosity, cartridge type, micron ratings and other factors.

Dimensions





RH ROD



Ordering Guide (Example: SFR1-4-FL-GP-S)

| SFR | 1 | - 4 | - F | L - | GP - S | |
|--------------------------------|--|----------------------------|--------------------------------|--|--|--|
| MODEL | CARTRIDGE LENGTH | MATERIAL | INLET/ OUTLET SIZE | CONNECTION TYPE | OPTIONS | GASKET |
| SFR = Single Filter Ring | 1 = 10", 9-7/8", 9-3/4" 2 = 20", 19-1/2" 3 = 30", 29-1/4" | Blank = 316L (standard) | 4 = 1/2" 6 = 3/4" 8 = 1" | Blank = FNPT (standar FL = Flange 1 only BP = BSP TC = Ferrules only | GP = 1/4" gauge ports IN/OUT DSG = Variable seal | Blank = Buna N (standard) E = EPR S = Silicone V = Viton |

CartridgeOptions


Available in 9-3/4", 20" and 30" Lengths



Meltblown Sediment Cartridges

For more information, see MB Series Brochure







Get a quote on NeoLogic Filter Housings:

Commercial Industrial Supply

1444 E. Main St., Rock Hill, SC 29730 USA Tel: (866) 777-8001 Email: info@emailcis.com

QUESTIONS?

AskoneofourServiceRepresentatives: Mon-Fri 8a-8p, Sat 8:30a-4:30p EST

